

# Sunstruck® Freestanding Bath K-6368-W1

#### **Features**

- Bask<sup>™</sup> heated surface creates spa-like relaxation with soothing warmth on your back, shoulders, and neck.
- Three heat settings allow you to customize the surface temperature.
- Freestanding design creates a striking focal point in your bathing area
- 16-inch depth offers a deep soaking experience.
- Integral lumbar support.
- Textured bottom surface.
- Wide ledge on one side is ideal for deck-mount faucet and/or handshower.
- Center drain.
- Straight shroud.

### Material

Acrylic

#### Installation

- Freestanding
- PureFlo™ drains are not recommended for a deck-mount faucet installation.

## **Additional Hydrotherapy Options**

- Soaking Bath K-6368-0
- Soaking Bath + Bask heated surface K-6368-W1
- BubbleMassage air bath K-1966-G
- BubbleMassage air bath + Bask heated surface K-1966-GW
- VibrAcoustic K-1966-VB
- VibrAcoustic + Bask heated surface K-1966-VBW

#### Recommended Products/Accessories

K-7265 Clearflo Bath Drain K-37383 30" Rough-in Cable Bath Drain K-37386 rough-in cable drain, PVC, 30" cable K-24916 Wireless Music Kit



## Codes/Standards

CSA B45.5/IAPMO Z124 UL 1795 CSA C22.2 No. 218.2

KOHLER® Plastic Baths and Receptors Lifetime Limited Warranty KOHLER® Hydrotherapy Components Five-Year Limited Warranty

See website for detailed warranty information.

### **Available Colors/Finishes**

Color tiles intended for reference only.

Coloi	Code	Description
	0	White
	96	Biscuit

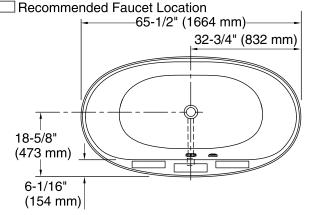


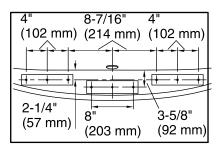


# Sunstruck®

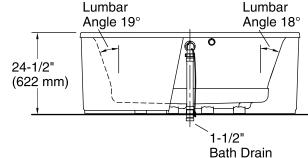
# Freestanding Bath K-6368-W1

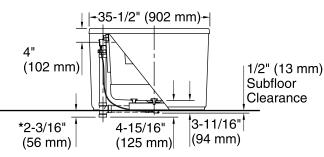
No change in measurements if connected with drain illustrated. (K-7213)





**Recommended Faucet Hole Location** 





\*Allow for appropriate clearance in subfloor for drain clearance. Note: Horizontal PVC pipe and tee shown, not included.

## **Required Electrical Service**

One circuit required, protected with Class A Ground-Fault Circuit-Interrupter (GFCI). Outside North America, this device may be known as a Residual Current Device (RCD).

**Heated Surface:** 120 V, 15 A, 60 Hz

### **Technical Information**

All product dimensions are nominal. Freestanding Installation:

Drain location: Center

45-3/4" x 24-7/8" (1162 mm x 632 mm) Basin area, bottom: 54-7/8" x 29-3/16" (1394 mm x 741 mm) Basin area, top:

110 lbs (49.9 kg) Weight:

Minimum floor load: 40.4 lbs/ft<sup>2</sup> (197.3 kg/m<sup>2</sup>)

16" (406 mm) Water depth: Water capacity: 72.6 gal (274.8 L)

Template: Footprint, 1245666, not required, not

included

Electrical component Heated Surface: 120 V, 0.5 A, 50/60 Hz,

65 W rating:

#### **Notes**

Measure your actual product for rough-in details. Install this product according to the installation instructions.

The hot water supply should be 70% of the capacity of the bath or greater. Installations will vary.

If installing a rim-mount faucet, make sure there is no interference above or below the deck before drilling any holes.

